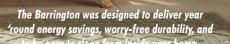




Consistent Performance. A Smart Value.





# AAMA GOLD LABEL Certified Performance

Air: .07cfm at 25mph\*
Water: R40 48mph\*\*
Structural: DP35 143mph\*\*\*
NFRC Thermal Performance:
Ultra<sup>™</sup> Glass: U-0.26
Double Pane, Low-E *Plus*/argon: U-0.30



AAMA CERTIFICATION PROGRAM

CAN NATIONAL STANDARDS INSTITUT

Barrington

Packed with Features. Loaded with Value!

Vent Stop, when deployed, will limit sash travel to allow for ventilation.



Barrington is an AAMA Gold Label

THIS PRODUCT HAS BEEN

RATED IN ACCORDANCE

WITH NFRC 100 438-013

product. See www.aamanet.org for details.

SERIES: DH7 BARRINGTON AAMA/NWWDA 101/LS, 2-97

H-R40-44X63(REINF

Maximum Glass Area offers greatest visibility available in a replacement window.



**Cam-Action Lock** features durable zinc-cast design that pulls sashes and mechanical interlock tightly together to prevent air infiltration.

## Providing Structural Integrity and Pleasing Aesthetics More Affordably.

1. World-Class Robotic Assembly. Consistent fabrication quality from window to window. Fusion-welded sashes and frame are built squarely. Narrow manufacturing tolerances produce a tight window that best prevents air and water infiltration.

# 2. Dura-Sill™ Engineered Sloped Sill.

Tight mortise-cut, double-wall sill dam extends inside the jamb, eliminating the need to caulk an open seam.



3. Soft-Seal<sup>™</sup> Straddle Gasket. Closed-cell neoprene, cushiongasket under the sash straddles the exclusive sill rail under compression when locked. One of several tight barriers and diversions built into Dura-Sill<sup>™</sup>.



- 4. Dual-Fin, Wool-Pile Weatherstripping. Protects around the perimeter of all sashes to fight air infiltration.
- 5. Metal Reinforcement (optional). Ensures maximum structural performance.

## 6. Certa-Force™

Balance System. AAMA Class 2 device provides smooth and easy operation. 1/2"stainless steel never needs lubrication or adjustment.

Compare

to old-fashioned "block and tackle" balance system that uses string, a wire spring, and plastic pulleys in a large metal housing that creates a thermal short circuit inside the window jambs.

\*4.3 times better than industry minimum .30cfm. \*\*8" rain per hour (45% over industry minimum 33mph). \*\*\*52% stronger than industry minimum 94mph. DP40 at 153mph with optional reinforcement (63% stronger than industry minimum 94mph.)

(Test results vary by style and size of window. Size tested is 44" x 63" with SSB glass.)

### 7. Intercept<sup>®</sup>.

- Standard warm-edge spacer and sealant system is fully automated for condensation resistance and seal integrity.
- 8. Super Spacer<sup>®.</sup>
  - Optional metal-free spacer system available for Health Smart Windows<sup>®</sup>. See your representative for details.





9. Integral Ergonomic Lift Rails.

Buyer beware of any window with snap-in lift rails that frequently snap-out. Features comfortable ergonomic design.



Strong, extruded metal screen frame features unobtrusive black fabric and matching black spline.







Computer-optimized World-Class robotic assembly equipment (installed 2007).

Corner cut-away, outside view showing standard 3/4" Intercept® glass, integral lift rail, double-wall sill dam, Dura-Sill™, Soft-Seal™ and much more.

## **Vinyl Colors**

<sup>†</sup>Only available in double hungs, sliders and standard

picture windows. \*Garden windows not available in beige.


\*\*Brown is AAMA SILVER Label Rated



## **The Versatile Slider**

# Barrington 2-Lite Slider





Choose from 2- and 3-lite sliders offered in 1/3-1/3-1/3 or 1/4-1/2-1/4 configurations.

All sliders provide smooth operation on our tandem brass rollers and they have a unique sill drainage system which lowers air infiltration and improves comfort.

Our unique Swing & Clean Slider offers all the benefits of a normal slider, along with the convenience of swing-in sashes for easy cleaning of the outside glass. The sash has a positive lock feature in the swing-in position.

## **The Classy Casement**



Casement windows offer a unique option for home owners. The singlelever lock handle makes operation almost effortless, yet very secure with its multiple locking points.



Due to the unique hinge design our casement is easy to clean...inside and out... from inside the comfort of your home. Optional fold down handle (shown).

## AAMA GOLD LABEL CERTIFIED PERFORMANCE

Air: .05cfm at 25mph Water: R50 54mph Structural: DP40 153mph NFRC Thermal Performance: Double Pane, Low-E glass with argon and Intercept: U-0.28



New invisible retention hardware system eliminates unsightly screen clips used on traditional casements.



Multi-chambered casement sash and frame provide durability and insulation.

## **Beautiful Bays and Bows**



Enhance any room with the threedimensional effect of a Bay or Bow window.

- · Your choice of 3- to 6-lite configurations.
- Your choice of 10°, 15°, 30°, or 45° projections.
- Available with operating end casements, double hungs or picture windows.
- · Glass options for all Bays and Bows include High Performance Low-E; Ultra triple-glazed; Ultimate triple-glazed; tinted and tempered glass.
- Optional Decorative Glass is available in a wide variety of glass colors and patterns. Ask your dealer for details.
- · Optional Contour and Flat Grids are contained within the insulated glass. The grids stay dirt-free for a lifetime and the outside glass remains easy to clean.
- **Optional Painted Aluminum** Roofs are available in 28 decorator colors. Ask your representative for details.
- · Optional Copper Roof System. Copper can be preserved with Incralac protective coating, or allowed to turn Patina Green over time.
- Optional Wood Roof System also available.
- · Garden windows available.

construction features: A. 1.25" thick laminated B. Standard R-9 Super Seat™insulated seatboard with 3/4" exterior-C. All mull cavities are insulated completely with Comfort-Foam™ for maximum energy efficiency. D. Chain support system standard for additional

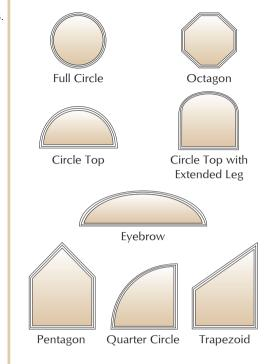
strength.(Knee brackets must be installed if roof overhang prevents use of chain system.)



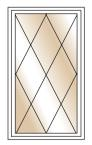


# **Special Shapes**

Picture Windows are available in many shapes and sizes from stand alone windows to those used in combination with other operating windows such as a half-round over a double hung. Ask your window representative about the unique shapes or combinations of shapes for your specific arrangement.



## **Decorative Options Grid Patterns**



Colonial

(Flat and

Contour)

Diamond (Flat Only)



(Flat and Contour)

Sun Burst (Flat Only)



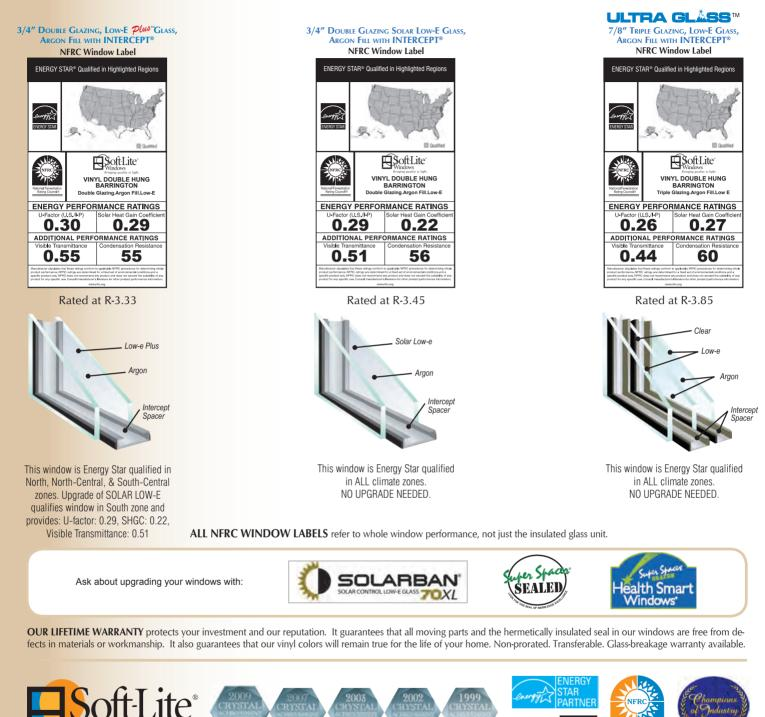


Flat Grids

Contour Grids

# Select Among High-Performance Glazing Options

Soft-Lite purchases the best available glass products from leaders in the industry who focus exclusively on glass fabrication. Consult with your Barrington Window Representative for many additional options and ancillary products.



© 2011 Soft-Lite L.L.C. Printed in the U.S.A. Specifications subject to change without notice. All photos and illustrations are property of Soft-Lite L.L.C. unless otherwise indicated. Soft-Lite® is a registered trademark of Soft-Lite L.L.C. Super Spacer® and Health Smart Windows® are registered trademarks of Edgetech I.G. Inc. Intercept® and SolarBan70XL® are registered trademarks of PPG Industries. Q-Lon® is a registered drademark of PG Industries. Q-Lon® is a registered trademark of Edgetech trademark of DuPont®. Barrington™, Low-E Plus™, Certa-Force™, Dura-Sill™, Soft-Seal™, Soft-Stik™, and Soft-White™ are trademarks of Soft-Lite L.L.C.

Barrington<sup>™</sup> Authorized Dealer

**Multiple Crystal Achievement Award Winner** 

2009 Best Literature Program

Vindows

Bringing quality to light.

WWW.SOFT-LITE.COM

The Discovery Channel

Award