
Windows for a Lifetime



PSoft-Lite TM

Soft-Lite*
Classic*

TM



2 Great Windows

These days, with so many choices, deciding on a window can be challenging. So we've made it easy for you!

We feature two extremely energy efficient windows that both provide beauty and comfort. The chart below explains their differences and helps you choose the right window for your home.

You Can See The Difference!



ар
hite™, Beige, Brown†
pt® (Standard)
Strength ssb/low-e Plus/argon
al with 10% upcharge
Sash (Optional)
d up (Standard)
erta-Force™
ed Alum-Black-Half-Screen
Cam
al
or - 0.30
- 0.29

GOLD LABEL CERTIFICATION — Meets and exceeds Industry Standards

 AAMA® Overall
 R-50
 R-35

 AAMA® Structural
 DP-50/171 mph
 DP-35/143 mph

 AAMA® Water
 Grade 50-54 mph
 Grade 45-51 mph

 AAMA®Air
 0.07cfm at 25mph
 0.07cfm at 25mph**

*Upgrade options, see price book.

†Brown is AAMA® SILVER Label Certified.

**with reinforcement upgrade. Standard Classic™ without reinforcement is .11CFM

Special Features Provide Durability and Energy Efficiency



Comfort-Foam™ improves thermal efficiency and reduces outside noise. Comes standard on the Pro™ and optional on the Classic™.



Metal reinforcement is standard on Pro^{TM} and optional on ClassicTM.




Aesthetically pleasing fusion weld is featured on both the sash and main frame.



Soft-Lite® Windows Will Give You Peace of Mind!

- Superior Design: One-piece telescoping sloped sill creates strong bond between sill and jamb for maximum weather protection.
- Superior Engineering: Triple Interlocking Systems. Top and bottom sash lock into sill frame. Meeting rails interlock to create a weather barrier and add structural integrity.
- 3. Multi-chambered frames with heavy gauge vinyl walls provide superior strength and increased thermal efficiency.
- 4. ProTM/ClassicTM windows use Soft-Lite[®] lead-free, virgin PVC vinyl. This superior quality, maintenance-free vinyl stands up to the weather, wherever you live, for a lifetime.
- 5. Drip Cap design at the head of the ClassicTM window provides excellent water shedding. The ProTM window uses a full beveled head for a consistent look around the top and sides of the window.
- 6. Insulated glass saves energy year round and reduces outside noise.
- 7. Spacer Systems: Classic[™] incorporates Intercept® spacer technology for reduced thermal conduction and condensation around glass perimeter. For optimal reduction of heat and cold transfer around the glass perimeter, Pro[™] uses TrueWarm® SuperSpacer®.
- 8. With our innovative Certa-ForceTM System your windows will always provide the easiest lift action possible. Our system is corrosion proof, never needs lubrication, and comes with a lifetime warranty.
- 9. Tight mortise-cut, double-wall sill dam extends inside the jamb, eliminating the need to caulk an open seam.





Soft-Lite® Pro™
Dual Pane High
Performance Double
Strength Low-E Glass with
Super Spacer® and Argon

Soft-Lite® Classic™

Dual Pane High Performance

Single Strength Low-E Plus™

Glass with Intercept® and Argon

The PRO™ and CLASSIC™ are offered in several energy efficient glass options. Also available are tinted and tempered glass, and Solar Low-e coating which blocks 94% of damaging UV rays and minimizes fading.



Triple Pane Ultimate Glass™
with Super Spacer®
and Krypton



Triple Pane Ultra Glass™ with Intercept® Spacer and Argon



Screen latch locks screen in place.



Delta heavy duty lock secures sashes and gives maximum weather protection.



 Heavy duty vent lock allows window to remain partially open.
 Low profile tilt latches are easy to use.

Soft-Lite® Choices

One of the greatest benefits of choosing our Soft-Lite® windows are their decorative choices.

Your new Soft-Lite® ProTM or Classic windows will not only keep you comfortable with excellent energy efficient characteristics, they will also keep you smiling with all their color choices and grid options.



Contour Grids

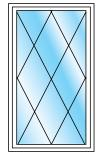


Flat Grids




Grids are available in colors to match your windows. All contour and flat grids are contained within the insulated glass. The grids stay dirt-free for a lifetime and the outside glass remains easy to clean.

Grid Patterns



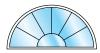




(Flat and Contour)







Sunburst

(Flat Only)

Lifetime Warranty

Our Lifetime Warranty is designed to protect your investment and our reputation. It guarantees that our windows will not rot, rust, warp, pit, corrode or blister, and that our vinyl colors will remain true for the life of your home.

Our Lifetime Warranty is non-prorated and is fully transferable. We also warranty all moving parts and the hermetically insulated seal against defects in materials or workmanship. Finally, we offer an optional lifetime glass breakage rider for extra peace of mind.



Soft-Lite® Windows is proud to be an ENERGY STAR® Partner. When you buy Soft-Lite's **ENERGY STAR®**

qualified Pro™ or Classic™ windows, you're buying the best.



Soft-Lite® tests all its windows to NFRC® specifications. Summary test results are available from your Soft-Lite® authorized dealer.

To be certified a window must have an NFRC® label affixed to it.



Soft-Lite® tests all its windows to AAMA® specifications. Results are Certified Products available on the

AAMA® website and detailed test results are available from your Soft-Lite® authorized dealer. (www.aamanet.org)

Color Choices

STANDARD INT./EXT. VINYL COLORS

Beige**



Brown[†]

**Garden windows not available in Beige †Brown is AAMA® SILVER Label Rated

INTERIOR WOODGRAIN COLORS*

Light Oak

Medium Oak

Cherry

Brazilian Cherry

*Garden windows not available in woodgrains



EXTERIOR PVC BOND COLORS

Forest Green 78

Champagne 10

Rosewood 57

Sierra 83

Wedgewood Blue 93

Sandstone 37

Gray 39

Terratone 53

Almond 20

Royal Brown 24

Colonial Ivory 32

Bronze 21

Coastal Dune 80

Black 09

Sure Coat is available in 14 colors. Our color matching system also allows us to custom match any color you choose. For a small fee we send your color sample to our World Class color supplier for a perfect match. Sure-Coat™ is warranted for 10 years.



We offer Custom Colors! Actual color samples may vary from brochure. See your Soft-Lite® Dealer for more information on our custom color program and for more precise color representations.

Specialty Windows and Doors

One exciting benefit of choosing the Pro[™]/Classic[™] product line is our large selection of window and door styles. Now you can include your windows and patio doors in your interior decorating plans.



All Soft-Lite® windows are maintenance-free, which gives you more time to do the things that really matter in life.

Casements

The Pro/Classic Casement windows provide industry leading AAMA Gold Label Certified performance and some of the best NFRC Rated U-Factors in the window business.

Air: 0.05 cfm at 25 mph

Water: DP50, 54 mph at 8" rain

per hour


Design Pressure: DP40, 153 mph

windload


Thermal NFRC® Tested:


Pro[™]: 0.17 U-factor with Ultimate Glass[™]

Classic[™]: 0.18 U-factor with Ultimate Glass[™]








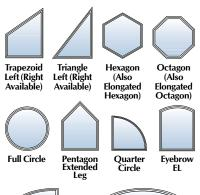








Special Shapes





Our custom shaped architectural windows are fusion welded and available with these options:

- Soft-White[™], Beige, or Brown vinyl. Light Oak, Medium Oak Cherry, and Brazilian Cherry woodgrain interiors with Soft-White[™] or Beige exterior.
- Starburst, Sunburst, or Colonial grid patterns.
- · Frosted glass.
- · Low-E glass.

Etched Glass Options







(Polished)







Colonial (Polished)

Select Among High-Performance Glazing Options

Soft-Lite® purchases the best available glass products from leaders in the industry who focus exclusively on glass fabrication. Consult with your Soft-Lite® Window Representative for many additional options and ancillary products. ALL NFRC® WINDOW LABELS refer to whole window performance, not just the insulated glass unit.

Soft-Lite® Pro™ Dual Pane High Performance

Double Strength Low-E Glass with Super

Spacer® and Argon





This window is ENERGY STAR® qualified in North, North-Central, & South-Central zones. Upgrade of SOLAR LOW-E qualifies window in South zone and

provides: U-factor: 0.27, SHGC: 0.21, Visible Transmittance: 0.49

Ultimate Glass ™

Soft-Lite® Pro™ Triple Pane Ultimate Glass™ with Super Spacer® and Krypton





This window is ENERGY STAR [®] qualified in ALL Climate Zones.

Soft-Lite® Classic™ Dual Pane High Performance Single Strength Low-E Plus™ Glass with Intercept® and Argon





STAR® qualified in North, North-Central, & South-Central zones. Upgrade of SOLAR LOW-E qualifies window in South zone and

provides: U-factor: 0.30, SHGC: 0.21, Visible Transmittance: 0.50

ULTRA GLÅSS™

Soft-Lite[®] Classic[™] Triple Pane Ultra Glass[™] with Intercept[®] Spacer and Argon





This window is ENERGY STAR® qualified in ALL Climate Zones.

OUR LIFETIME WARRANTY protects your investment and our reputation. It guarantees that all moving parts and the hermetically insulated seal in our windows are free from defects in materials or workmanship. It also guarantees that our vinyl colors will remain true for the life of your home. Non-prorated. Transferable. Glass-breakage warranty available.

Soft-Lite®, window partner with the National Crime Prevention Council, offers intruder-resistant windows.





No One Will Give You More. TM



10250 Philipp Parkway, Streetsboro, OH 44241 Phone: (330) 528-3400 Fax: (330) 528-3501 www.soft-lite.com